

based on trust and high service standards will help us better address your needs and concerns.



Vortex Tubes

Streamtek's Vortex Tube is an effective, low-cost solution to a wide variety of industrial spot cooling and process cooling needs.

Our Vortex Tubes use solid brass generators as their standard generating unit for a longer life expectancy. The Vortex Tube can decrease temperatures by ~115°F (46°C) and raise temperatures up by ~200°F (93°C) from the initial inlet air temperature. They are typically used to

cool electronic controls, cabinet enclosure chambers, gas samples, machining operations so much more.

Which Vortex Tube will best suit my needs?



Our Vortex Tubes are available in 3 sizes (Small (1), Medium (2) and Large). Each Vortex Tube is constructed of stainless steel. The wear resistance of stainless steel

as well as its resistance to corrosion and oxidation assures that Streamtek Vortex Tubes will provide years of reliable, maintenance free-operation.



Vortex Tube Features

- Adjustable temperature
- Cools without costly electricity or refrigerants
- Maintenance free (No moving parts)
- Reliable, compact and lightweight
- Durable made of Stainless Steel

How long has the Vortex Tube been around?

The vortex tube was invented in 1933 by French physicist Georges J.
Ranque. German physicist Rudolf Hilsch improved the design and published a widely read paper in 1947 on the device, which

he called a Wirbelrohr (meaning whirl pipe).

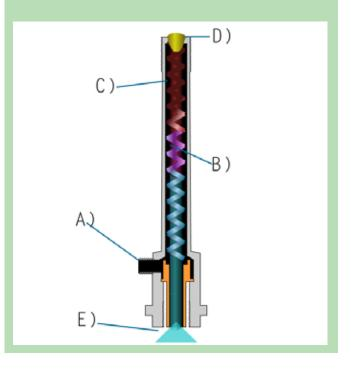
In the past, the Vortex Tube has been known as the "Hilsch Tube", the "Ranque Vortex Tube", the "Maxwells's Demon", and the "Ranque-Hilsh Tube". It's a reliable, simple and low cost answer to various spot-cooling problems within industrial plants.

Can the Vortex Tube withstand back-pressure on the cold exhaust?

The performance is negatively impacted with back-pressure on the cold end exhaust. A back-pressure of 5 PSIG will change performance by approximately 5°F. A low pressure up to 2 PSIG will not affect performance.

How do Vortex Tubes Work?

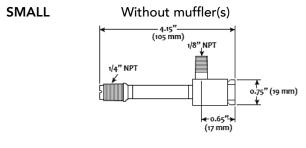
- **A)** From 80 to 100 PSIG (5.5 6.9 BAR), compressed air enters the **Vortex Tube** through a standard NPTM inlet and tangentially through a generator into the vortex spin chamber.
- **B)** This air stream spinning at up to 1,000,000 RPM travels in one direction along the small (hot end) tube and then is forced back through the center of this outer vortex.
- **D)** The brass control valve on the hot end allows for quick n' easy adjustment of the "cold fraction".
- **E)** As the center column travels towards the opposite end, it gives off kinetic energy in the form of heat to the outside stream of air and exits the vortex tube as cold air.

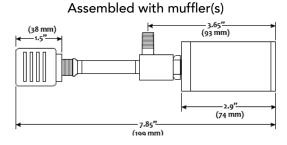


Is there anything in the Vortex Tube that can wear out or need replacing?

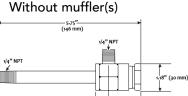
No. There are no moving parts, it will never wear out. They may need cleaning from time to time if there is contamination within the air supply. The Vortex Tube is constructed of type 303 stainless steel, brass generators, and a brass control valve.

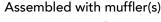
Vortex Tube Dimensions

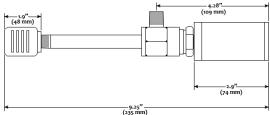




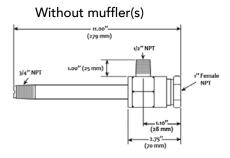
MEDIUM

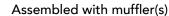


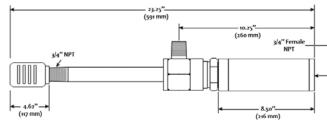




LARGE







Vortex Tube Specifications

The 7500 series Vortex Tubes are used in most industrial applications such as: electrical control panel cooling, tool cooling, and parts cooling. These Vortex Tubes optimize airflow and temperature drop to produce maximum cooling power or Btu/hr. (Kcal/hr.).

Air Con-BTU/Hr. @ Kcal / Size Model No. **100 PSIG** sumption Hr. @ 2 SCFM 145 7502 37 Small (57 SLPM) BTU/Hr. 4 SCFM 275 7504 Small 69 (113 SLPM) BTU/Hr. 8 SCFM 560 Small 7508 141 (227 SLPM) BTU/Hr. 10 SCFM 700 Medium 7510 176 (283 SLPM) BTU/Hr. 15 SCFM 1100 Medium 7515 277 BTU/Hr. (425 SLPM) 1800 25 SCFM Medium 7525 454 (708 SLPM) BTU/Hr. 30 SCFM 2060 Medium 7530 519 (850 SLPM) BTU/Hr. 40 SCFM 2800 Medium 7540 706 (1133 SLPM) BTU/Hr. 50 SCFM 3400 7550 857 Large

(1416 SLPM)

BTU/Hr.

The 7700 series Vortex Tubes are used in applications that require extreme cold temperatures such as circuit board testing, and lab sample cooling. These Vortex Tubes provide the lowest cold air temperatures, but at a low cold airflow.

Size	Model No.	Air Con- sumption	BTU/Hr. @ 100 PSIG	Kcal / Hr. @
Small	7702	2 SCFM (57 SLPM)		
Small	7704	4 SCFM (113 SLPM)		
Small	7708	8 SCFM (227 SLPM)		
Medium	7710	10 SCFM (283 SLPM)	-	
Medium	7715	15 SCFM (425 SLPM)		
Medium	7725	25 SCFM (708 SLPM)		
Medium	7730	30 SCFM (850 SLPM)		
Medium	7740	40 SCFM (1133 SLPM)		
Large	7550	50 SCFM (1416 SLPM)		

7500 Series (10-15 SCFM) Medium Vortex Tube Performance

The cold fraction table below is ONLY for the STREAMTEK 7500 Series Generators, or as some competitors like to call ('H' Generators). The 7700 Series Vortex Tube ('C' Generators), produce very cold temperatures but with a lower

DCIC	Cold Fraction								
PSIG	10%	20%	30%	40%	50%	60%	70%	80%	90%
20	63F 35C	62F 34C	60F 33C	56F 31C	51F 28C	44F 24C	36F 20C	28F 15C	17F 9C
20	7F 4C	15F 8C	25F 14C	36F 20C	50F 28C	64F 36C	83F 46C	107F 59C	148F 82C
	91F 51C	88F 49C	85F 47C	80F 44C	73F 41C	63F 35C	52F 28C	38F 21C	26F 14C
40	9F 5C	21F 11C	35F 19C	52F 29C	71F 39C	92F 51C	117F 65C	147F 82C	220F 122C
40	107F 59C	104F 58C	100F 56C	93F 52C	84F 47C	73F 41C	60F 33C	45F 25C	29F 16C
60	10F 6C	24F 13C	40F 22C	59F 33C	80F 44C	104F 58C	132F 73C	168F 93C	236F 131C
	19F 66C	115F 64C	110F	102F 57C	92F 51C	80F 44C	66F 36C	49F 27C	31F 17C
80	171 000	1101 040	61C	1021 37 C	721 310	001 440	001 000	471 27 0	311 17 6
	11F 7C	25F 14C	43F 24C	63F 35C	86F 48C	113F 63C	143F 79C	181F 101C	249F 138C
			118F						
100	127F 71C	123F 68C	66C	110F 61C	99F 55C	86F 48C	71F 39C	53F 29C	33F 18C
100	12F 8C	26F 14C	45F 25C	67F 37C	91F 51C	119F 66C	151F 84C	192F 107C	252F 140C
400	133F 74C	129F 72C	124F 69C	116F 64C	104F 58C	91F 50C	74F 41C	55F 31C	34F 19C
120	13F 8C	27F 14C	46F 26C	69F 38C	94F 52C	123F 68C	156F 87C	195F 108C	257F 142C
Pounds p	Pounds per Square Inch Gauge Percentage of cold air produced Drop in temperature				n temperature	Rise in te	mperature		

Filtration

Filtration to maintain clean air is necessary at a rate of 25 microns or less. STREAMTEK $^{\text{TM}}$ filters contain a 5 micron element and are properly sized for airflow.

Noise/Muffling

Both Small and Medium Vortex Tubes can be quite noisy if un-ducted. STREAMTEK™ offers mufflers for both cold and hot air discharge. If the cold air is ducted, muffling is not usually required.

Inlet Air Temperature

The STREAMTEKTM Vortex Tube will provide a temperature drop from the temperature of the compressed air supply.

Back Pressure

Up to 2 PSIG (.1 BAR) of low back pressure will not affect the performance of the STREAMTEK $^{\text{TM}}$ Vortex Tube. Anything over this will have a performance degradation of $\sim 5^{\circ}\text{F}$ (2.8°C).

Vortex Tube Accessory

Flexible Hose Kits				
	Model #	Description		
	TC0SHK	Single Point Flexible Hose Kit - Fits ALL Tool Coolers		
\	TC0DHK	Dual Point Flexible Hose Kit - Fits ALL Tool Coolers		

More Vortext Tube accessories can be found on page 33 & 34

Vortex Tube Description

7500 Series					
	Flow	Model #	Material		
	2 SCFM (57 SLPM)	7502	Stainless 303		
	4 SCFM (113 SLPM)	7504	Stainless 303		
	8 SCFM (227 SLPM)	7508	Stainless 303		
	10 SCFM (283 SLPM)	7510	Stainless 303		
	15 SCFM (425 SLPM)	7515	Stainless 303		
	25 SCFM (708 SLPM)	7525	Stainless 303		
	30 SCFM (850 SLPM)	7530	Stainless 303		
	40 SCFM (1133 SLPM)	7540	Stainless 303		
	10 SCFM	7510-A	Aluminum		
	15 SCFM	7515-A	Aluminum		
	25 SCFM	7525-A	Aluminum		
	30 SCFM	7530-A	Aluminum		
	40 SCFM	7540-A	Aluminum		

7700 Series					
	Flow	Model #	Material		
	2 SCFM (57 SLPM)	7702	Stainless 303		
	4 SCFM (113 SLPM)	7704	Stainless 303		
	8 SCFM (227 SLPM)	7708	Stainless 303		
	10 SCFM (283 SLPM)	7710	Stainless 303		
_1	15 SCFM (425 SLPM)	7715	Stainless 303		
	25 SCFM (708 SLPM)	7725	Stainless 303		
	30 SCFM (850 SLPM)	7730	Stainless 303		
	40 SCFM (1133 SLPM)	7740	Stainless 303		
	10 SCFM	7710-A	Aluminum		
	15 SCFM	7715-A	Aluminum		
****	25 SCFM	7725-A	Aluminum		
	30 SCFM	7730-A	Aluminum		
	40 SCFM	7740-A	Aluminum		

Kits: Include Vortex Tube, ALL Generators, Cold End Muffler, and 1/4" NPT Auto Drain Filter

imits and the same	Model #	Description
	VTSM-KIT	Small Vortex Tube Kit
the comments	VTMD-KIT	Medium Vortex Tube Kit

Silencing Mufflers				
	Model #	Description		
	STM014	Stainless Steel Cold End Muffler for Small Vortex		
	STM038	Stainless Steel Cold End Muffler for Medium		
	MFHOT-02	Stainless Steel Hot End Muffler for Small & Me-		

Why Choose Streamtek Corp?



- Customers come first
- Best production practices implemented
- A complete and realistic estimation
- A holistic approach towards every project





Our team of professionals is always happy to answer any of your questions: +1-705-770-4455 or email support@stream-tek.com.

Can I use a Vortex Tube to cool my electrical enclosure instead of the Cabinet Panel Cooler?

Yes, however there are clear-cut advantages to using the Streamtek Cabinet Panel Cooler for this application.

- 1) Cabinet Panel Coolers have a pressure release valve to allow warm air from the electrical enclosure to escape the cabinet.
- 2) Cabinet Panel Coolers have been fine-tuned to achieve maximum refrigeration; this cannot be adjusted. Vortex Tubes on the other hand can be adjusted by the

user, leaving them open to poor operation and miss-adjustment.

3) Cabinet Panel Coolers have been engineered to reduce noise levels drastically from that of the sole Vortex Tube.

Vortex Tube Accessories

Flexible Hose Kits				
	Model #	Description		
888	TC0SHK	Single Point Flexible Hose Kit - Fits ALL Tool Coolers		
222	TC0DHK	Dual Point Flexible Hose Kit - Fits ALL Tool Coolers		

Can I connect the cold end of a Vortex Tube to an Air Amplifier or Air Knife?

No. The Air Amplifier and Air Knife would both restrict the air flow of the Vortex Tube to the point where back-pressure would limit the cooling capacity of the Vortex Tube. The cold end of the Vortex Tube should not be subjected to a backpressure in excess of 5 PSIG.

Generators: 7700 Series				
	Model #	Material		
	GN7702	2 SCFM Small Generator - Max. Cooling		
100	GN7704	4 SCFM Small Generator - Max. Cooling		
363	GN7706	6 SCFM Small Generator - Max. Cooling		
	GN7708	8 SCFM Small Generator - Max. Cooling		
	GN7710	10 SCFM Medium Genera- tor - Max. Cooling		
	GN7715	15 SCFM Medium Genera- tor - Max. Cooling		
16	GN7725	25 SCFM Medium Genera- tor - Max. Cooling		
	GN7730	30 SCFM Medium Genera- tor - Max. Cooling		
	GN7740	40 SCFM Medium Generator - Max. Cooling		
	GN7750	50 SCFM Large Generator - Max. Cooling		
September 1	GN7775	75 SCFM Large Generator - Max. Cooling		
	GN77100	100 SCFM Large Generator - Max. Cooling		
	GN77150	150 SCFM Large Generator - Max. Cooling		

Generators: 7500 Series					
	Model #	Material			
	GN7502	2 SCFM Small Generator - Max. Cooling			
No.	GN7504	4 SCFM Small Generator - Max. Cooling			
1	GN7506	6 SCFM Small Generator - Max. Cooling			
	GN7508	8 SCFM Small Generator - Max. Cooling			
	GN7510	10 SCFM Medium Gener- ator - Max. Cooling			
	GN7515	15 SCFM Medium Gener- ator - Max. Cooling			
16	GN7525	25 SCFM Medium Generator - Max. Cooling			
	GN7530	30 SCFM Medium Generator - Max. Cooling			
	GN7540	40 SCFM Medium Generator - Max. Cooling			
	GN7550	50 SCFM Large Genera- tor - Max. Cooling			
The state of the s	GN7575	75 SCFM Large Genera- tor - Max. Cooling			
	GN75100	100 SCFM Large Genera- tor - Max. Cooling			
	GN75150	150 SCFM Large Genera- tor - Max. Cooling			

We supply the food, agricultural, mining, pulp & paper, pharmaceutial, engineering, and chemical markets with problem-solving compressed air operated products. Our experience has proven that virtually anyone can benefit from our innovative, low-cost effective solutions.

How can I tell what Cold Fraction my Vortex Tube is set to?

There are two ways to find out:

- (1) By using the Performance Data chart found on our website stream-tek.com/product/vortex-tubes/ (under "Specification" tab), you can measure the temperature of cold air exhausting and compare it to the chart. It's important to note that the air temperature should be taken immediately out of the Vortex Tube as the airflow will quickly warm as it mixes with ambient air.
- (2) An air flow meter can also be used to measure the volume of air both coming out of the unit and going into Vortex Tube. Then use these values and compare the cold or hot flow of the unit. By comparing the cold or hot flow rate to the total will give you accurate hot or cold fraction.



Our Vision and Goal

Our vision is to incorporate quality and effectiveness into our everyday production. We strongly stand behind our products from the moment they are produced to the moment they are taken out of use. All of our products come with an unmatched 6 year warranty against failure. If found faulty within six years, a replacement product will be shipped free of charge. Our goal is to build a long lasting partnership with all our customers.

Stream-Tek Guarantees its catalogued product for 30 days. If you are not completely satisfied for any reason with that time, return the product for a full credit with NO restocking fee!

Contact STREAMTEK CORP

Streamtek Corp. Canada

6-295 Queen Street East Suite 384 Brampton ON. L6W 4S6, Canada

US & Canada: 1 888 216 6548 Worldwide: 1-705-770-4455

Sales

sales@stream-tek.com

Technical Support

support@stream-tek.com

